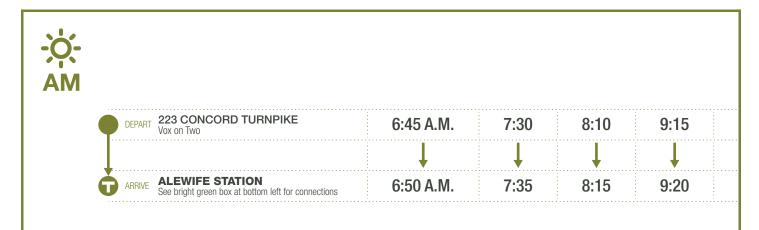


# VOX ON TWO SHUTTLE


operated by 128 BUSINESS COUNCIL 128BC.ORG

In order to ride, show your Vox on Two Shuttle ID, available from the Vox on Two management office.













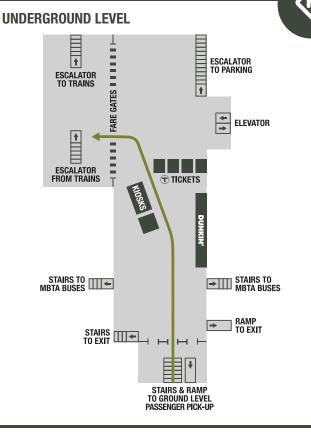


### **DOWNLOAD THE APP**

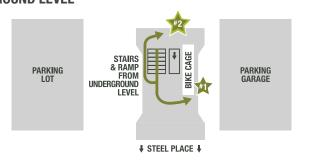


Scan the QR Code to download our mobile rider app, Tripshot. The app provides shuttle tracking, trip planning, and departure-specific alerts. Visit 128bc.org/riders and click "Mobile App" for Tripshot tutorials.

# FIND THE SHUTTLE AT THE STATION



#### **GROUND LEVEL**



### **FREE FARES**

The Vox on Two shuttle is free to ride for Vox on Two residents.
Simply show your Vox on Two Shuttle ID, which you can obtain from the Vox on Two management office. No other tickets or passes are necessary.

#### **PROCEDURES**

- Arrive at your shuttle stop 5+ minutes before the scheduled departure time.

  Shuttles will not wait for late riders.
- Inform the driver of your destination as you board.

  Driver will skip unneeded stops.
- Do not put personal belongings on seats when those seats are needed by fellow riders.
- Minimize conversations on the shuttle and use headphones when listening to audio.
- Do not eat on the shuttle and do not use foul language.
- **Do not bring pets.** Only services animals are allowed due to space and allergy concerns.
- Treat the driver and other passengers with courtesy and respect.

3

All GRID vehicles are wheelchair-accessible.

## FIND THE SHUTTLE ONLINE



Scan the QR Code to visit your shuttle's dedicated page, offering the most upto-date schedule, a video of the shuttle pickup area, route-specific notifications and more.

128BC.ORG/SCHEDULES/VOX

#### **NEVER MISS IMPORTANT INFO**

Scan the QR code to sign up for your route-specific email list. Or visit 128bc.org/riders and click "Email Sign Up." We will only send you info relevant to your route.

